Senseca Germany GmbH

Tenter Weg 2-8 | 42897 Remscheid | GERMANY Phone +49 2191 9672-0 | Fax +49 2191 9672-40 www.senseca.com | info@senseca.com | WEEE Reg. No. DE 93889386

senseca

Product Information

LABO-HR2E-I/U/F/C-032..050

Flow transmitter LABO-HR2E-I / U / F / C



- Optimised for use with water
- 4..20 mA output linearised
- 0..10V output linearised
- Frequency output proportional, linear
- Programmable through teaching
- LED for status display
- All metal housing
- Fully potted IP 67
- All parameters programmable via USB interface ECI-1

Characteristics

Mechanical flow switch, for fluid media, with spring-supported piston and magnetic triggering of Hall sensors. Robust construction in brass or stainless steel.

The LABO electronics make various output signals available:

- Analog signal 0/4...20 mA (LABO-HR2E-...I)
- Analog signal 0/2..10 V (LABO-HR2E-...U)
- Frequency signal (LABO-HR2E-...F) or
- A value signal Pulse / x Litres (LABO-HR2E-...C)

A model with switching output is also available.

If desired, the range end value can be set to the currently existing flow using "teaching".

Technical data

Sensor	analog Hall concore		
Nominal width	analog Hall sensors		
Process	DN 32 / 40 / 50 female thread G 1 ¹ / ₄ G 2		
connection	(further process connections available on request)		
Metering range	5300 l/min	Familiate No. 100	
Pressure loss	~ 1 bar at Q _{max}	For details see table "Ranges"	
Q _{max} .	up to 300 l/min	table Italiges	
Measurement accuracy	±8 % of full scale value		
Pressure resistance	PS 200 bar		
Medium temperature	-20+85 °C, optionally -20+120 °C		
Ambient temperature	-20+70 °C		
Media	water		
Wiring	see section "Wiring"		
Materials	Brass construction:	Stainless steel	
medium-contact	CW614N nickelled, CW614N, 1.4305, 1.4310, hard ferrite	construction: 1.4571, 1.4310, hard ferrite	
Non-medium-	CW614N nickelled		
contact materials	40, 20 V DC		
Power supply Power	1830 V DC		
consumption	< 1 VV		
Outputs	LABOI:		
Culpus	Current output 420 mA (alternatively 020 mA) Max. load 500 Ohm LABOU:		
	Voltage output 010 V (alternatively 210 V) Load min. 1 kOhm		
	LABOF: Frequency output Transistor output "Push-Pull" (resistant to short circuits, and reversed polarity protected) I _{out} = 100 mA max. Selectable frequency, max. 2 kHz		
	LABOC: Transistor output "Push-Pull" I _{out} = 100 mA max. Pulse width 50 ms Pulse/Value is to be specified when ordering		
Electrical connection	for round plug connector M12x1, 4-pole		
Display	yellow LED (On = Normal / Off = Alarm / rapid flashing = Programming)		
Ingress protection	IP 67		
Weight	see table "Dimensions and weights"		
Conformity	CE		
Installation location	Standard: horizontal inwards flow; other installation positions are possible; the installation position affects the metering and switching range.		

Senseca Germany GmbH

Tenter Weg 2-8 | 42897 Remscheid | GERMANY Phone +49 2191 9672-0 | Fax +49 2191 9672-40 www.senseca.com | info@senseca.com | WEEE Reg. No. DE 93889386



Product Information

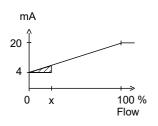
LABO-HR2E-I/U/F/C-032..050

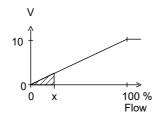
Signal output curves

Value x = Begin of the specified range = not specified range

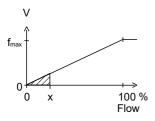
Current output

Voltage output





Frequency output



 f_{max} selectable in the range of up to 2000 Hz

Other characters on request.

Ranges

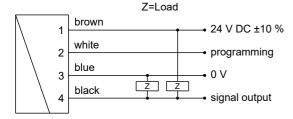
Details in the table correspond to metering ranges with horizontal inwards flow and increasing flow rate.

Standard type LABO-HR2E

Metering range I/min H₂O	Q _{max.} recommended
5 - 60	300 l/min
10 -100	300 l/min
15 -200	300 l/min
25 -300	300 l/min

Special ranges are available.

Wiring



Connection example: PNP NPN



Before the electrical installation, it must be ensured that the supply voltage corresponds to the data sheet.

It is recommended to use shielded wiring.

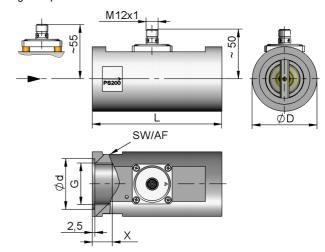
The Push-Pull output can as desired be switched as a PNP or an NPN output.

Dimensions and weights

..including LABO electronics

DN	G	Types	L	ØD	SW	Ød	X	Weight kg
32	G 1 ¹ / ₄	HR2E -032GM	130	65	60	51	23	2.6
40	G 1 ¹ / ₂	HR2E -040GM	170	65	60	56	24	3.2
50	G 2	HR2E -050GM	185	80	75	70	26	5.3

High temperature



Handling and operation

Note

The metering range end value can be programmed by the user via "teaching". Requirement for programmability must be stated when ordering, otherwise the device cannot be programmed.

The ECI-1 device configurator with associated software is available as a convenient option for programming all parameters by PC, and for adjustment.

The teaching option is not available for LABO-HR2E-C.

- Include straight calming section of 5 x DN in inlet and outlet.
- Include a filter if the media are dirty (use magnetic filter for ferritic components)

Operation and programming

The teaching process can be carried out by the user as follows:

- The flow rate to be set is applied to the device.
- Apply an impulse of at least 0.5 seconds and max. 2 seconds duration to pin 2 (e.g. via a bridge to the supply voltage or a pulse from the PLC), in order to accept the measured value.
- When teaching has been successfully completed, pin 2 should be connected to 0 V, so as to prevent unintended programming.

The devices have a yellow LED which flashes during the program-

Senseca Germany GmbH

Tenter Weg 2-8 | 42897 Remscheid | GERMANY Phone +49 2191 9672-0 | Fax +49 2191 9672-40 www.senseca.com | info@senseca.com | WEEE Reg. No. DE 93889386



Product Information

LABO-HR2E-I/U/F/C-032..050

ming pulse. During operation, the LED serves as a display for operating voltage (for analog output) or of switching status (for frequency or pulse output).

To avoid the need to transit to an undesired operating status for the purpose of teaching, the device can be provided ex-works with a teach-offset. The teach-offset point is added to the currently measured value before saving. The offset point can be positive or negative.

Example: The end of the metering range should be set to 80 %. However, only 60 % can be achieved without problem. In this case, the device would be ordered with a "teach-offset" of +20°%... At a flow rate of 60 % in the process, teaching would then store a value of 80 %.

There are many more parameters which can be programmed by the ECI-1 device configurator if necessary.

Ordering code

The basic device is ordered e.g. HR2E-032GM100 with electronics e.g. LABO-HR2E-CPSD

1. 2. HR2E - G	 4.		
	 <u> </u>	7.	8.
LABO - HR2E -		S	D

O=Option

1.	Nominal width		
	032	DN 32 - G 1 ¹ / ₄	
	040	DN 40 - G 1 ¹ / ₂	
	050	DN 50 - G 2	
2.	Process connection		
	G	female thread	
3.	Connection material		
	М	brass	
	K	stainless steel	
4.	HR2E - Metering range H₂O for horizontal inwards flow		
	060	5 - 60 l/min	
	100	10 - 100 l/min	
	200	15 - 200 l/min	
	300	25 - 300 l/min	

5.	Signal output			
	I	current output 420 mA		
	U	voltage output 010 V		
	F	frequency output		
	С	pulse output		
6.	Programming			
	N	cannot be programmed (no teaching)		
	РО	full scale value can be programmed (teaching possible)		
7.	Electrical connection			
	S	for round plug connector M12x1, 4-pole		
8.	Optional			
	D 0	medium temperature up to 120 °C (with spacers)		

Required ordering information For LABO-HR2E-...F: Output frequency at full scale Hz Maximum value: 2000 Hz For LABO-HR2E-...C: The volume must be specified for the pulse output version (with numerical value and unit) which will correspond to one pulse. Volume per pulse (numerical value) Volume per pulse (unit) LABO options Special range for analog output: l/min <= Metering range (Standard=Metering range) Special range for frequency output: l/min <= Metering range (Standard=Metering range) Power-On delay period (0..99 s) (time after applying power during which the outputs are not activated or set to defined values) Teach-offset (in percent of the metering range)

Standard = 0 % **HR2E options**

Special values

Further options available on request.

Accessories

- Cable/round plug connector (KB...) see additional information "Accessories"
- Converter OMNI-TA
- Device configurator ECI-1